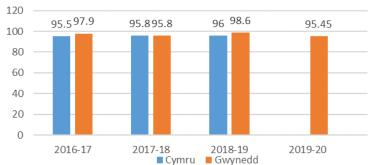
#### **Performance Measures for Highways and Municipal Department**

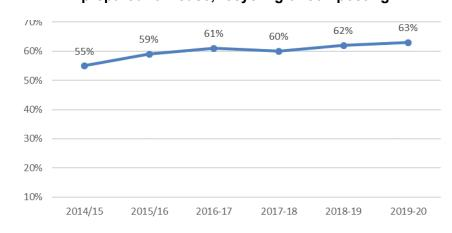
#### Percentage of streets that are clean

(Information based on internal and external review)

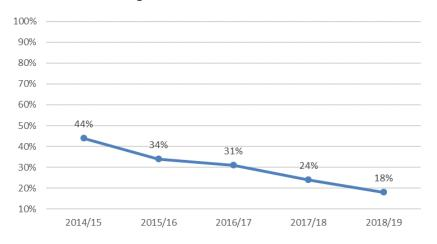


(2019-20 based on internal review only)

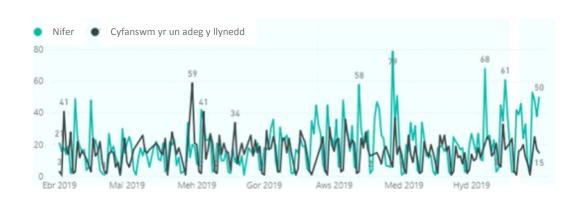
# Percentage of urban waste collected by the Local Authority and prepared for reuse, recycling or composting



#### Percentage of urban waste sent to landfill



#### Number of missed collections (recycling boxes and food bins)

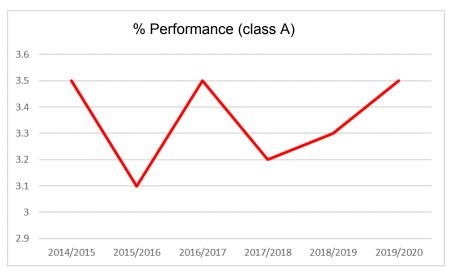


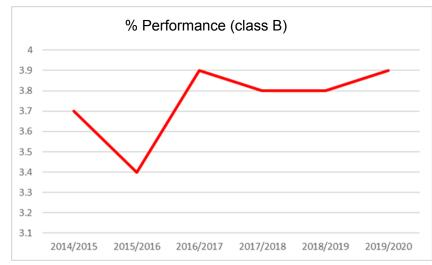
A graph highlighting missed collections for food service and recycling boxes for the period 1/4/2019 to 31/10/2019 compared to the same period in 2018.

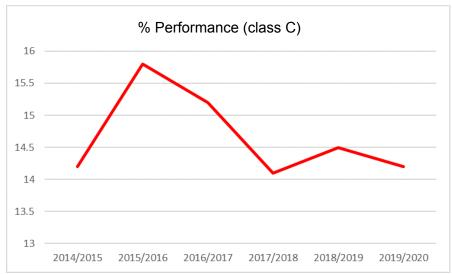


The above Heat Map shows the locations of food and recycling box missed collections for the period 1/4/2019 to 31/10/2019.

#### Percentage of roads in poor condition







### **Performance Measures for Gwynedd Consultancy Department**

#### **New Building Control Performance Measures 2019-20**

Côd	Disgrifiad/ Description	Ebr	Mai	Meh	Gor	Aws	Med	Hyd
BC-02	Bodlonrwydd Cwsmer	9.9	9.6	9.9	10	9.8	9.5	9.7
	Customer Satisfaction							
BC-03	Amser o dderbyn hysbysiad o strwythur peryglus i fod wedi ei ddiogelu Time from receiving notification of a	1	1	1	1	1	1	1
	dangerous structure to "made safe"							
BC-04	Amser o gyflwyno cais "enwi a rhifo tai neu stryd" i cadarnhad ei fod wedi ei gofrestru (dyddiau)	13	4.6	11	8	22	14.7	10.88
	Time from receiving "street naming & numbering" application to confirmation of registration (days)							
BC-05	Canran o benderfyniadau wnaethpwyd i'r amserlen statudol o 5 wythnos	65.0	76.8	72.4	54.0	56.4	86.8	100
	Percentage of decisions made to the statutory deadline of 5 weeks							
	Canran o benderfyniadau wnaethpwyd i'r amserlen statudol o 8 wythnos (pan fod pensaer angen estyniad amser)	93.3	94.6	94.8	92	94.9	97.3	100
	Percentage of decisions made to the statutory deadline of 8 weeks (when							
	architect requires extension of time)							